

Electronics

HMIC PIN Diode Variable Attenuator 0.80-1.0 GHz

Features

- Bandwidth: 0.80 GHz to 1.00 GHz
- <1.0 dB Insertion Loss, Typical
- 1.4:1 VSWR, Typical
- 24 dB Attenuation, Typical
- 40 dBm IIP3, Typical (1MHz Offset, @ +0dBm Pinc)
- 0-1.8 Volt Control Voltage.
- User can add an External Resistor for higher voltage requirements.
- RoHs Compliant

Extra Features

- Usable Bandwidth: 0.60 GHz to 2.00 GHz
- 1.9 dB Insertion Loss, Max
- 2:1 VSWR, Max
- 20 dB Attenuation, Max

Description and Applications

M/A-COM's MA4VAT900-1277T is a HMIC MONLITHIC PIN Diode Variable Attenuator which utilizes an integrated 90 degree 3dB hybrid with a pair of Silicon PIN Diodes to perform the required attenuation function as Voltage (Current) is applied.

This device operates from 0 to 2 Volts at 330 uA typical control current for maximum attenuation. The user can add external biasing resistors to the bias ports for higher voltage requirements as required.


M/A-COM's MA4VAT900-1277T PIN Diode Variable Attenuator is designed for AGC Circuit Applications requiring:

Lower Insertion Loss

1

- Lower distortion through attenuation
- Larger dynamic range for wide spread spectrum applications

MLP 3mm Package—Circuit Side View



PIN Configuration

PIN	Function	PIN	Function	
1	GND	9	DC2	
2	GND	10	GND	
3	GND	11	GND	
4	GND	12	DC1	
5	GND	13	GND	
6	RF2	14	GND	
7	GND	15	RF1	
8	GND	16	GND	
Center Paddle is RF and D.C. Ground				

Note: RF Input & RF Output Ports are Functionally Symmetrical

Absolute Maximum Ratings @ +25 °C

Parameter	Maximum Ratings		
Operating Temperature	-40 °C to +85 °C		
Storage Temperature	-65 °C to +150 °C		
Junction Temperature	+175 °C		
RF C.W. Incident Power	+33 dBm C.W.		
Reversed Current @ -30 V	50nA		
Control Current	5 mA per Diode		

Notes:

1. All the above values are at +25 °C, unless otherwise noted.

2. Exceeding these limits may cause permanent damage.

- North America Tel: 800.366.2266 / Fax: 978.366.2266
 - Europe Tel: 44.1908.574.200 / Fax: 44.1908.574.300
 - Asia/Pacific Tel: 81.44.844.8296 / Fax: 81.44.844.8298

product(s) or information contained herein without notice. M/A-COM makes no warranty, representation or guarantee regarding the suitability of its products for any particular purpose, nor does M/A-COM assume any liability whatsoever arising out of the use or application of any product(s) or information.

M/A-COM Inc. and its affiliates reserve the right to make changes to the

Visit www.macom.com for additional data sheets and product information.



MA4VAT900-1277T

V2



HMIC PIN Diode Variable Attenuator 0.80-1.0 GHz



Electrical Specifications @ +25 °C

Parameter	Frequency Band	Unit Min		Тур	Max
No DC Bias RF Parameter				·	
Insertion Loss	0.80 GHz—1.00 GHz	dB	-	1.0	1.2
Input Return Loss		dB	11	14	-
Output Return Loss		dB	11	14	-
P1dB		dBm	30	33	-
IIP3		dBm	37	40	-
Control Voltage		V	-	0 V @ 0uA	-
DC Bias RF Parameter			l	11	
Maximum Attenuation	0.80 GHz—1.00 GHz	dB	21	24	-
Input Return Loss @ Max Attenuation		dB	17	20	-
Output Return Loss @ Max Attenuation		dB	17	20	-
Input IP3		dBm	15	18	-
Control Voltage @ Max Attenuation		V	-	1.80 V @ 330 uA	-

Typical RF Performance Over Industry Designated RF Frequency Bands

Band		Freq	I. Loss	Att.	R. Loss	IIP3	Phase -Relative-
		(MHz)	(dB)	(dB)	(dB)	(dBm)	(Degree)
AMPS	RX	824-849	0.9	24	13	40	-15°
	тх	869-894	0.9	24	13	40	
GSM	RX	880-915	1.1	21	11	40	-15°
	тх	925-960	1.1	21	11	40	-

Notes:

1. All are typical values only.

2. Relative phase is the measured Insertion Phase difference between Insertion Loss and 15 dB Attenuation. (Please refer to the plots below)

M/A-COM Inc. and its affiliates reserve the right to make changes to the product(s) or information contained herein without notice. M/A-COM makes no warranty, representation or guarantee regarding the suitability of its products for any particular purpose, nor does M/A-COM assume any liability whatsoever arising out of the use or application of any product(s) or information.

[•] North America Tel: 800.366.2266 / Fax: 978.366.2266

[•] Europe Tel: 44.1908.574.200 / Fax: 44.1908.574.300

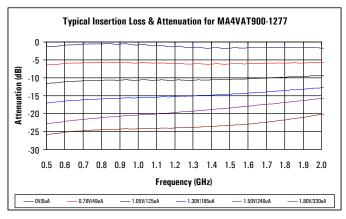
[•] Asia/Pacific Tel: 81.44.844.8296 / Fax: 81.44.844.8298



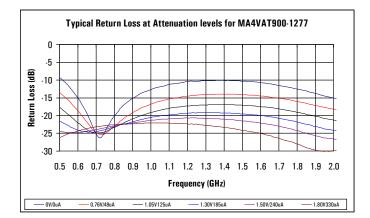
HMIC PIN Diode Variable Attenuator 0.80-1.0 GHz

Plots of Typical RF Characteristics @ +25 °C

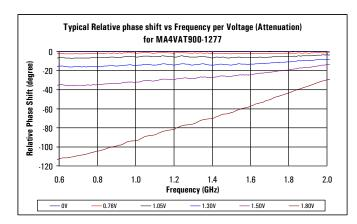
Typical Insertion Loss & Attenuation Plot



Typical Return Loss @ All Attenuation Levels Plot



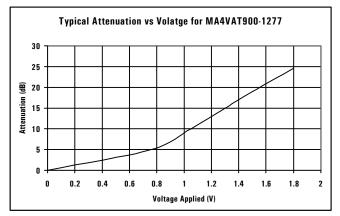
Typical Relative Phase Shift Per Attenuation (Voltage) Plot



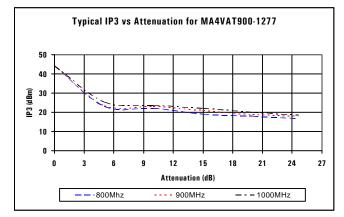
3

M/A-COM Inc. and its affiliates reserve the right to make changes to the product(s) or information contained herein without notice. M/A-COM makes no warranty, representation or guarantee regarding the suitability of its products for any particular purpose, nor does M/A-COM assume any liability whatsoever arising out of the use or application of any product(s) or information.

Typical Attenuation vs Voltage Plot (@900 MHz)



Typical IIP3 vs Attenuation Plot



For Reference ONLY: With 0 Ω External Bias Resistor, the following are Approximate Values:

- Insertion Loss = 0 V @ 0 uA
- 5dB Attenuation = 0.76 V @ 49 uA
- 10dB Attenuation = 1.05 V @ 125uA
- 15dB Attenuation = 1.30 V @ 185 uA
- 20dB Anttenuation = 1.50 V @ 240 uA
- Max Attenuation = 1.8 V @ 330 uA
- North America Tel: 800.366.2266 / Fax: 978.366.2266
- Europe Tel: 44.1908.574.200 / Fax: 44.1908.574.300
- Asia/Pacific Tel: 81.44.844.8296 / Fax: 81.44.844.8298

Visit www.macom.com for additional data sheets and product information.





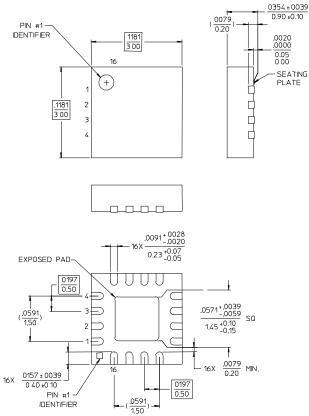


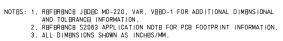
HMIC PIN Diode Variable Attenuator 0.80-1.0 GHz

MA4VAT900-1277T **V2**

Package PIN Designation, External Components, and Equivalent Circuit

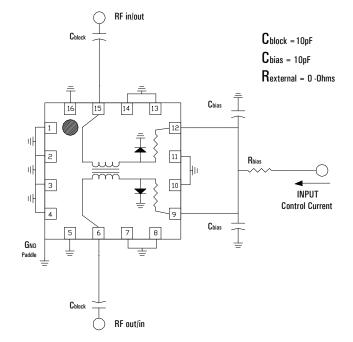
SEATING PLATE





M/A-COM Inc. and its affiliates reserve the right to make changes to the product(s) or information contained herein without notice. M/A-COM makes no warranty, representation or guarantee regarding the suitability of its products for any particular purpose, nor does M/A-COM assume any liability whatsoever arising out of the use or application of any product(s) or information.

4



- ٠ North America Tel: 800.366.2266 / Fax: 978.366.2266
- Europe Tel: 44.1908.574.200 / Fax: 44.1908.574.300 •
- Asia/Pacific Tel: 81.44.844.8296 / Fax: 81.44.844.8298

Visit www.macom.com for additional data sheets and product information.